

# Laramie County School District #2

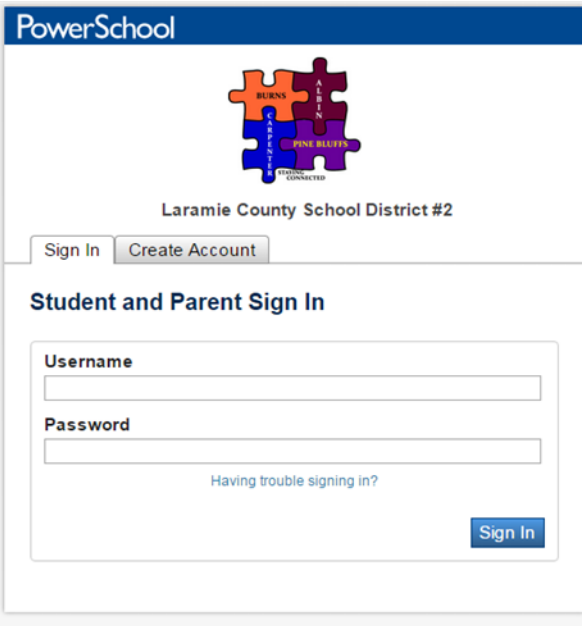
## PowerSchool Parent Single Sign-on

Parent Single Sign-On offers a number of benefits, including access to multiple students with one sign in, a personalized account for each parent and guardian, and the ability for parents to retrieve their own sign in information.

Following the steps below insures you will be able to successfully create your own login that enables you to sign in once to view all of your children's accounts—no matter which school they attend.

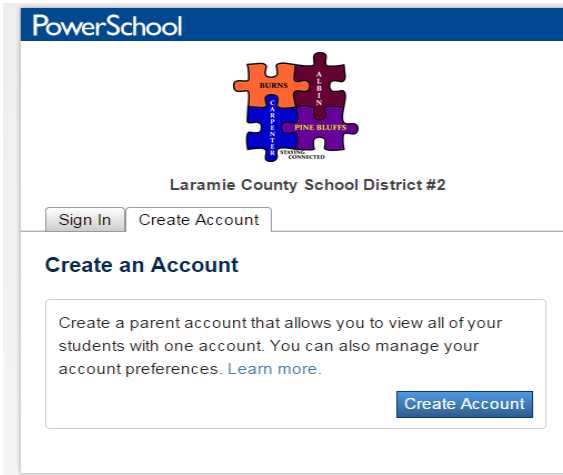
### Step 1.

Go to this address: <https://ps.laramie2.org/public>  
And you will see the following page:



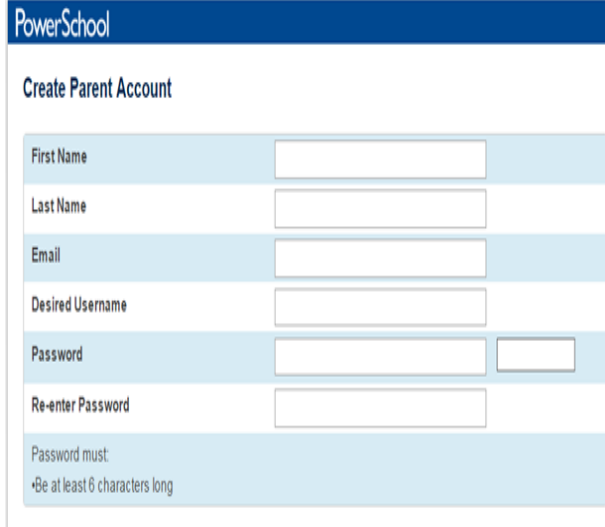
### Step 2.

Select the *Create Account* tab shown below:



### Step 3.

Enter the information needed to create your account. You will need to create a username and a password. The password must be at least 6 characters long.



### Step 4.

After you have entered the Parent Account information you will need to enter your student's Access ID and Access Password that are on the Parent Web Letter you received from your student's school.

An example of the information needed is shown here.

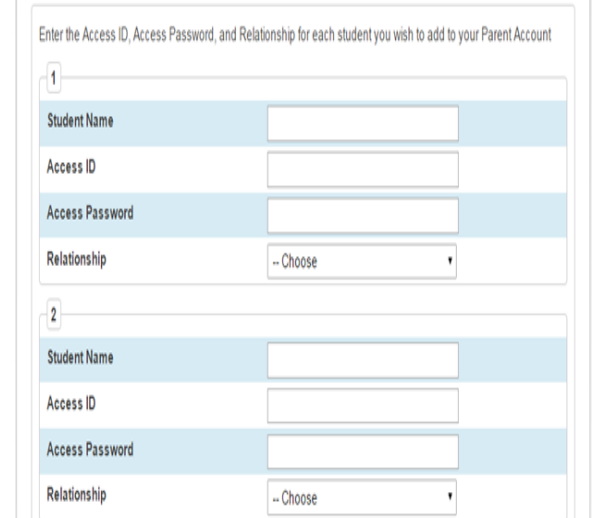
The website location is: <https://ps.laramie2.org/public>

Kaitlin's Access ID is: 2758

Kaitlin's Access Password is: FTAA

You will need to enter the student's name, Access ID, Access Password and your relationship to the student.

### Link Students to Account



### Step 5.

Login using your newly created username and password. The student's names will be located underneath the POWERSCHOOL Logo. Click on the student's name whose information you would like to see.